



Industrial In-Line Check Weighers

Model : TSXCG Series

Our range of DIGI In-Line Checkweighers use high precision German loadcells and fast processing circuitry to ensure fast and accurate weight readings every time.

Smooth and quiet belt operation helps achieve high accuracy product weighing to protect your brand reputation and reach your legal requirements at a fast paced speed. From standard spec units with simple integrated rejection, through to custom specified units designed to meet your ultimate needs, we have an option for you.

FEATURES

- quiet and smooth belt operation
- 2 model types Product Weigher (XCG) or Carton Weigher (XCK)
- variety of belt widths and lengths available to suit every product size
- removable belt assembly allows easier egress for cleaning
- left or right models depending on factory flow
- · live on-screen statistical data for instant production review
- option of integrated or external rejector systems
- a wide range of rejector types depending on product characteristics
- stainless steel construction

OPTIONS

- IP65 upgrade
- reject collection bin
- reject confirmation sensor
- separate rejector conveyor
- drop rejection conveyor
- blue belts



Refer page 2 for additional specifications

PACKAGING EQUIPMENT

LABELS | LABELLING EQUIPMENT | PACKAGING EQUIPMENT ESL & DIGITAL SIGNAGE | WEIGHING SCALES | POS SYSTEMS FOOD EQUIPMENT | MAINTENANCE & REPAIRS | HIRE Specifications may change without notice

0800 800 379 enquiries@wedderburn.co.nz www.wedderburn.co.nz

Industrial In-Line Check Weighers

Model : TSXCG Series

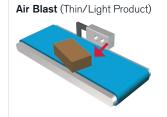
SPECIFICATIONS

MODELS	TSXCG1000G	TSXCG2000G	TSXCG3000G	TSXCG SPECIAL
Weighing Capacity	1,000 g	2,000 g	3,000 g	-
Weighing Accuracy (at max speed)	0.5 g	1 g	1.5 g	-
Increments	0.1 g	0.2 g	0.5 g	-
Interface	8.4 inch touch	8.4 inch touch	8.4 inch touch	8.4 inch touch
Number of Programs	100	100	100	Customised to meet customer's specifications
Conveyor Speed (max)	75 m per min	75 m per min	75 m per min	
Belt Width (mm)	150 mm	200 mm	250 mm	
Max Packs Per Minute	up to 150	up to 120	up to 100	
Scale Size	150 mm x 200 mm	200 mm x 300 mm	250 mm x 400 mm	
USB Data Export	Yes	Yes	Yes	
PC Connectivity	Ethernet or Wifi	Ethernet or Wifi	Ethernet or Wifi	
Flow Direction	L-R or R-L	L-R or R-L	L-R or R-L	
Perspex Windshield Opening	100 mm	125 mm	150 mm	
Construction	stainless steel	stainless steel	stainless steel	
Integrated Rejection Available (up to 50ppm only):				
Air (ID: TSXCG-AIRBLAST)	Yes	Yes	No	
Flapper (ID: TSXCG-SWINGARM)	Yes	Yes	Yes	
Pusher (ID: TSXCG-PUSHRAM)	No	Yes	Yes	
Footprint Spacing (mm)	600 x 600	600 x 600	600 x 600	
Height (mm) From conveyor belt to ground	TBC \pm 50 mm	TBC ± 50 mm	TBC ± 50 mm	
Power Supply	240 V	240 V	240 V	

OPTIONS

IP65 Upgrade (ID: TSXCG-IP65)	Factory fitted option	
Reject Collection Bin (ID: TSXCG-BIN)	Factory fitted option	
Reject Confirmation Sensor (ID:TSXCG-SENSOR)	Factory fitted option	
Separate Rejector Conveyor	Factory fitted option	
Drop Rejection Conveyor	Factory fitted option	
Blue Belts	Factory fitted option	


REJECTOR OPTIONS

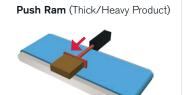












PACKAGING EQUIPMENT

LABELS | LABELLING EQUIPMENT | PACKAGING EQUIPMENT ESL & DIGITAL SIGNAGE | WEIGHING SCALES | POS SYSTEMS FOOD EQUIPMENT | MAINTENANCE & REPAIRS | HIRE Specifications may change without notice

0800 800 379 enquiries@wedderburn.co.nz www.wedderburn.co.nz